Fiberguide Industries

Acrylate Coated Silica/Silica

Technical Data

REFERENCE SUMMARY

Product Category: Fiber

Mode:

Step Index, Multimode

Type:

Optical Fiber Tapers

Trade Name:

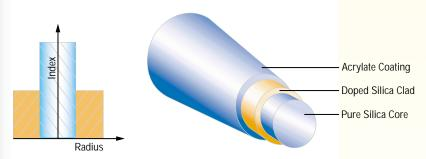
Acrylate Coated Silica/Silica

DESCRIPTION

Tapered optical fibers can be made either by fusing a short tapered section onto a longer fixed diameter fiber, or, by very carefully controlling the drawing process to produce a single continuous fiber with an integral tapered section. Fiberguide used the latter process since it results in superior fiber strength, alignment precision and optical power transmission. Tapered optical fibers cause optical mode mixing that tends to homogenize spatial power distribution. A larger input core diameter can prevent input damage and allow a smaller diameter pigtail for convenience in adapting to a wide range of optical applications.

Tapered optical fibers can be used as a passive optical component to alter the input and / or output divergence (N.A.) with regard to an optical fiber, as a high power coupler for laser energy, as this will spread the energy over a larger area, or simply as a device to relax tolerances in an optical system. To ensure maximum efficiency of light transmission, the numerical aperture (N.A.) of the light entering the taper input should be 0.22 divided by the taper ratio. As an example, assume the input core diameter of the taper is 400µ and the output core is 200µ, which is a 2:1 taper ratio, and then the N.A. of the light entering the taper will be 0.22/2, or 0.11 N.A.

FIBER CROSS SECTION



FEATURES & BENEFITS

	Features	Benefits
•	Continuous length.	No need to fuse two fibers together.
•	Highest power handling and lowest loss.	Fused tapers tend to have higher losses.
•	Concentrates optical input into a smaller output area.	Increased brightness.
•	Causes optical mode mixing.	Tends to homogenize spatial power distribution.

APPLICATIONS

- · Laser marking
- · Laser welding and soldering
- Fluid level sensors
- Laser surgery, angioplasty, lithotripsy
- Non-linear optics

- · Diode laser array coupling
- Spectroscopy, analytical instruments, laser delivery
- Biosensors
- Near-Field Scanning
 Optical Microscopy\Raman and
 IR Spectroscopy
- · Humidity sensing
- · Delivery systems for laser diode
- High power laser transmittance
- · Dynamic position sensing
- Fluorescent detection



Fiberguide Industries, Inc., 1 Bay Street, Stirling, NJ 07980 Phone: 908-647-6601 Fax: 908-647-8464 info@fiberguide.com www.fiberguide.com

Form No: REF 723 DS011, Rev. 1/4/2010, Printed in the U.S.A.

© Copyright 2007 Fiberguide Industries, Inc., Specifications subject to change without notice.

Fiberguide Industries

Acrylate Coated Silica/Silica

Technical Data

REFERENCE SUMMARY

Product Category: Fiber

Mode:

Step Index, Multimode


Type:


Optical Fiber Tapers

Trade Name:

Acrylate Coated Silica/Silica

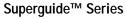
TYPICAL EXAMPLES

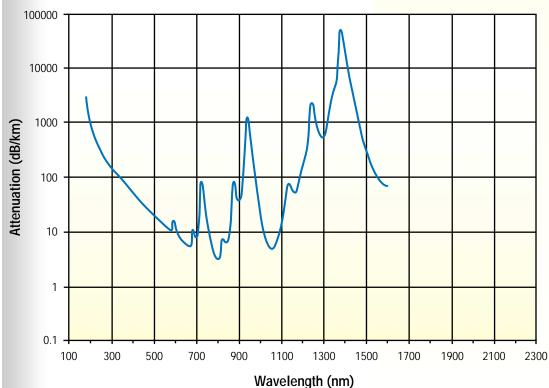






SPECTRAL ATTENUATION (Typical)







Fiberguide Industries, Inc., 1 Bay Street, Stirling, NJ 07980 Phone: 908-647-6601 Fax: 908-647-8464 info@fiberguide.com www.fiberguide.com

A HALMA COMPANY

Form No: REF 723 DS011, Rev. 1/4/2010, Printed in the U.S.A. © Copyright 2007 Fiberguide Industries, Inc., Specifications subject to change without notice.

Fiberguide Industries

Acrylate Coated Silica/Silica

Technical Data

REFERENCE SUMMARY

Product Category: Fiber

Mode:

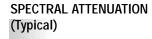
Step Index, Multimode, Graded Index, Single Mode

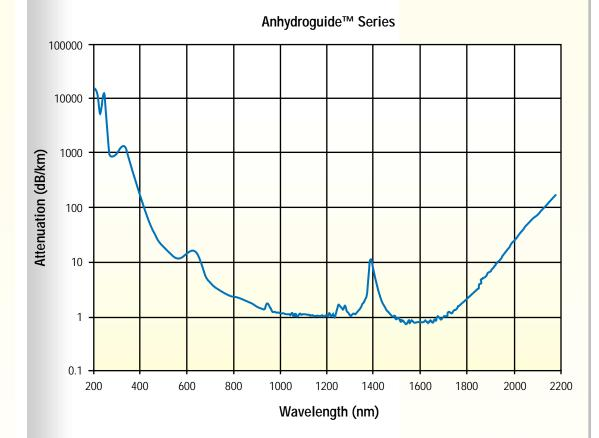
Type:

Optical Fiber Tapers

Trade Name:

Acrylate Coated Silica/Silica







Fiberguide Industries, Inc., 1 Bay Street, Stirling, NJ 07980 Phone: 908-647-6601 Fax: 908-647-8464 info@fiberguide.com www.fiberguide.com

A HALMA COMPANY

Form No: REF 723 DS011, Rev. 1/4/2010, Printed in the U.S.A. © Copyright 2007 Fiberguide Industries, Inc., Specifications subject to change without notice.

Fiberguide Industries

Acrylate Coated Silica/Silica

Technical Data

REFERENCE SUMMARY

Product Category: Fiber

Mode:

Step Index, Multimode, Graded Index, Single Mode

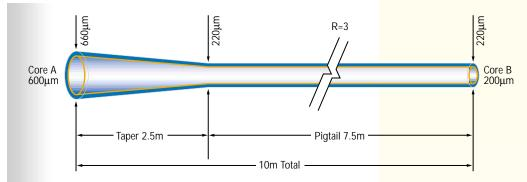
Type:

Optical Fiber Tapers

Trade Name:

Acrylate Coated Silica/Silica

TAPERED OPTICAL FIBER EXAMPLE



NUMERICAL APERTURE

A fiber optic taper is a numerical aperture (N.A.) converter which converts the input beam N.A. by the following formula; however the maximum output N.A. is the pigtail N.A.

 $NA_0 = (R * NA_i)$

Where: NA_i = Input N.A.

 $NA_0 = Output N.A.$

R = Ratio of taper input diameter to output diameter

FIBER SPECIFICATIONS

- Standard Numerical Aperture (N.A.): 0.22 ± 0.02 (Full Acceptance Angle 25°)
- Available Numerical Apertures:
 0.12 (Full Acceptance Angle 14°),
 0.26 (Full Acceptance Angle 30°)
- · Standard Core-to-Clad Ratio 1.1
- Available Core-to-Clad Ratios

 1.2 and 1.4 (Please Contact Our Customer Department)
- Buffer Material: Acrylate
- Input-to-Output Ratios: Up to 3:1

- Input Core Diameters: 100µ to 600µ
- · Taper Lengths:
 - Tapered Lengths: 1 to 3 Meters
 - Pigtail Lengths:
 Any Specified
 Length ≤ 50 Meters
 - Overall Length:3 to 10 Meters (Typical)
- For Sizes Not Found Please Contact Our Customer Service Department

Note: The fibers in the following table carry a designation "SFT" standing for "Superguide series Fiber Taper" and "AFT" standing for "Anhydroguide series Fiber Taper" followed by the large core diameter and small core diameter (in microns) and concluding with the suffix "Y" designating Acrylate buffer/coating.



Fiberguide Industries, Inc., 1 Bay Street, Stirling, NJ 07980 Phone: 908-647-6601 Fax: 908-647-8464 info@fiberguide.com www.fiberguide.com

A HALMA COMPANY

Form No: REF 723 DS011, Rev. 1/4/2010, Printed in the U.S.A.

© Copyright 2007 Fiberquide Industries, Inc., Specifications subject to change without notice.

Fiberguide Industries

Acrylate Coated Silica/Silica

Technical Data

REFERENCE SUMMARY

Product Category: Fiber

Mode:

Step Index, Multimode

Type:

Optical Fiber Tapers

Trade Name:

Acrylate Coated Silica/Silica

FIBER SPECIFICATIONS

Standard OH Plastic Coated Silica/Silica

Product Code	SFT100T050Y	SFT200T0100Y	SFT300T0100Y
Core A Diameter	100μm ± 2%	200μm ± 2%	300μm ± 2%
Core B Diameter	50μm ± 2%	100μm ± 2%	100µm ± 2%
Operating Wavelength	180nm - 1100nm	180nm - 1100nm	180nm - 1100nm

Standard OH Plastic Coated Silica/Silica

Product Code	SFT400T0200Y	SFT600TO200Y
Core A Diameter	400μm ± 2%	600μm ± 2%
Core B Diameter	200μm ± 2%	200μm ± 2%
Operating Wavelength	180nm - 1100nm	180nm - 1100nm

Low OH Plastic Coated Silica/Silica

Product Code	AFT100T050Y	AFT200T0100Y	AFT300T0100Y
Core A Diameter	100μm ± 2%	200μm ± 2%	300μm ± 2%
Core B Diameter	50μm ± 2%	100μm ± 2%	100μm ± 2%
Operating Wavelength	400nm - 2400nm	400nm - 2400nm	400nm - 2400nm

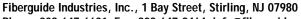
Low OH Plastic Coated Silica/Silica

Core A Diameter 400μm ± 2% 600μm ± 2% Core B Diameter 200μm ± 2% 200μm ± 2% Operating Wavelength 400nm - 2400nm 400nm - 2400nm	Product Code	AFT400TO200Y	AFT600TO200Y	
Core B Diameter 200μm ± 2% 200μm ± 2%	Core A Diameter	400um + 2%	600um + 2%	
Operating Wavelength 400nm - 2400nm 400nm - 2400nm		'	•	
	Operating Wavelength	•		

Note: Fiberguide can also furnish taper assemblies with custom machined ferrules or industry standard connectors and a wide variety of jackets designed for your specific application.

Fiberguide Industries Customization Program

Fiberguide Industries is a full service custom fiber and value-added assembly provider. If you have unique requirements, please contact us to discuss tailoring a product or design to optimize optical performance for your specific application.



Phone: 908-647-6601 Fax: 908-647-8464 info@fiberguide.com www.fiberguide.com

NV

Form No: REF 723 DS011, Rev. 1/4/2010, Printed in the U.S.A.

© Copyright 2007 Fiberguide Industries, Inc., Specifications subject to change without notice.



A HALMA COMPANY