



PANDA PM

High Performance Polarization Maintaining Fibers

Specialty Optical Fibers

PANDA PM Specialty Fibers are designed with the best polarization maintaining properties, and are the industry standard in the world today. The fibers offer low attenuation and excellent birefringence for high performance applications. Available in a wide range of standard operating wavelengths up to 1550 nm, and with a variety of coating designs, PANDA PM Specialty Fibers are optimal for high performance polarization retaining fiber applications. This field-proven fiber supports high growth applications, and performs well over a wide temperature range.

Applications

High performance transmission laser pigtails

Polarization-based modulators

High data rate communications systems

Polarization-sensitive components

Raman amplifiers

Fiber optic sensors, gyroscopes and instrumentation

PANDA PM Specialty Optical Fiber design uses two stress applying parts to create an extremely high birefringence, resulting in fiber with excellent polarization maintaining properties. This design was invented and patented by Corning Incorporated. Corning continues to have a manufacturing partnership with Fujikura Ltd.

Key Optical Specifications for All Coatings

	PM 1550	PM14XX	PM 1310	PM 980	PM 850	PM 630	PM 480	PM 400
Operating Wavelength (nm)	1550	1400-1490	1310	980	850	630	480	410
Cutoff Wavelength (nm)	1300-1440	1260-1380	1130-1270	870-950	650-800	520-620	400-470	330-400
Maximum Attenuation (dB/km)	0.5	1.0	1.0	2.5	3.0	12	30	≤ 50
Mode-field Diameter (μm)	10.5 ± 0.5	9.8 ± 0.5	9.0 ± 0.5	6.6 ± 0.5	5.5 ± 0.5	4.5 ± 0.5	4.5 ± 0.5	3.5 ± 0.5
Beat Length Range (mm)	3.0-5.0	2.8-4.7	2.5-4.0	1.5-2.7	1.0-2.0	≤ 2.0	≤ 2.0	≤ 1.7
Maximum Cross Talk @ 100 m (dB)	-30	-30	-30	-30	-30	-30	-30	-30*
Typical Cross Talk @ 4 m (dB)	-40							

^{*}PM 400 Cross Talk is -30dB/100 m at 410 nm and 480 nm measurement wavelengths

245 µm UV/UV Acrylate Coating

PM 1550	PM14XX	PM 1310	PM 980	PM 850	PM 630	PM 480	PM 400
PM15-U25D	PM14-U25D	PM13-U25D	PM98-U25D	PM85-U25D	PM63-U25D	PM48-U25D	PM40-U25D
125 ± 1							
245 ± 15							
≤ 0.5							
-40 to +85							
100 m, 200 m, 300 m, 400 m, 500 m, 1 km							
100 (200 optional)							
			PM15-U25D PM14-U25D PM13-U25D	PM15-U25D PM14-U25D PM13-U25D PM98-U25D 12 24 5 -40 100 m, 200 m, 300	PM15-U25D PM14-U25D PM13-U25D PM98-U25D PM85-U25D	PM15-U25D PM14-U25D PM98-U25D PM85-U25D PM63-U25D 12-5 ± 1 24-5 ± 15 5 -40 to +85 100 m, 200 m, 300 m, 300 m, 500 m, 1 km	PM15-U25D PM14-U25D PM98-U25D PM85-U25D PM63-U25D PM48-U25D 125 ± 1 245 ± 15 5 5 -40 to +85 100 m, 200 m, 300 m, 300 m, 500 m, 5 to m, 1 km

400 μm UV/UV Acrylate Coating

	PM 1550	PM14XX	PM 1310	PM 980	PM 850	PM 630	PM 480	PM 400
Part Number	PM15-U40D	PM14-U40D	PM13-U40D	PM98-U40D	PM85-U40D	PM63-U40D	PM48-U40D	PM40-U40D
Cladding Outside Diameter (µm)		125 ± 1						
Coating Outside Diameter (µm)		400 ± 15						
Core-to-Cladding Concentricity (μm)	≤ 0.5							
Operating Temperature (°C)	-40 to +85							
Standard Lengths*	100 m, 200 m, 300 m, 400 m, 500 m, 1 km							
Proof Test (kpsi)	100 (200 optional)							

Flame Retardant Coating

900 µm Polyester-Elastomer Coating

Polyester-Elastomer Coating is a UL® recognized component plastic with a flammability classification of V-O in accordance with UL94. Fibers with this coating have a VW-1 end product flammability classification in accordance with UL1581.

	PM 1550	PM14XX	PM 1310	PM 980	PM 850	PM 630	PM 480	PM 400
Part Number	PM15-H90D	PM14-H90D	PM13-H90D	PM98-H90D	PM85-H90D	PM63-H90D	PM48-H90D	PM40-H90D
Cladding Outside Diameter (µm)		125 ± 1						
Coating Outside Diameter (µm)	900 ± 100							
Core-to-Cladding Concentricity (μm)	≤ 0.5							
Operating Temperature (°C)	-40 to +85							
Standard Lengths*	100 m, 200 m, 300 m, 400 m, 500 m, 1 km							
Proof Test (kpsi)	100 (200 optional)							

© 2019 Corning Incorporated

For more information about Corning's leadership in Specialty Fiber technology, visit our website at www.corning.com/specialtyfiber
To obtain additional technical information, an engineering sample or to place an order for this product, please contact us at:

Corning Incorporated

Tel: +1-607-974-9974 Fax: +1-607-974-4122

E-mail: specialtyfiber@corning.com



^{*}For longer lengths contact Corning





Bending Radius

7.5 mm

PANDA PM Bend Insensitive

Polarization Maintaining Fibers for Bend Sensitive Applications

Specialty Optical Fibers

PANDA PM Specialty Fibers are designed with the best polarization maintaining properties, and are the industry standard in the world today. PANDA PM Bend Insensitive Specialty Optical Fiber is designed with signifiantly improved bending capacity, suited to meet the needs of package size reductions and 100 Gbps systems.

PANDA PM fibers are optimized for high reliability, and our Boron-doped stress rod profile is field proven to support high growth applications over a wide temperatrue range.

PANDA PM Specialty Optical Fiber design uses two stress applying parts to create an extremely high birefringence, resulting in fiber with excellent polarization maintaining properties. This design was invented and patented by Corning Incorporated. Corning continues to have a manufacturing partnership with Fujikura Ltd.

PM Small Radius PMSR 15 15 mm

Part Number

PMBI 15

Key Optical Specifications

Part Number	PMBI 1550	PMSR 1550	
Operating Wavelength (nm)	15	50	
Cutoff Wavelength (nm)	≤ 14	140	
Maximum Attenuation (dB/km)	≤ 3.0	≤ 0.50	
Mode-field Diameter (μm)	9.0 ± 0.4	9.5 ± 0.4	
Maximum Beat Length (mm)	3.0	2.0 - 5.0	
Maximum Cross Talk at 100 m (dB)	≤ - 30		
Maximum Bending Cross Talk (dB) (\$\lambda = 1550 \text{ nm, bending diameter} = 15 \text{ mm,} \text{ 10 turns}	≤ - 30		

Applications

Small package size transponders, transceivers, modulators, and laser fiber assemblies

Sensors

Bend sensitive applications

Miniaturized components

Polarization sensitive components

Features

Fiber Type

PM Bend Insensitive

Significantly improved bending capacity

Extremely high birefringence

Single-mode design

Fibers available with dual-layer UV acrylate and flame retardant polyester coatings

Key Geometric, Mechanical, and Environmental Specifications 245 μm + 400 μm UV/ UV Acrylate Coating

PMBI15-U25D-H	PMSR15-U25D-H	PMSR15-U40D-H	
R7.5	R15.0	R15.0	
125 ± 1			
245 ± 15	245 ± 15	400 ± 15	
≤ 0.5			
- 40 to +85*			
100 m, 200 m, 300 m, 400 m, 500 m			
200			
	R7.5	R7.5 R15.0 125 ± 1 245 ± 15 ≤ 0.5 - 40 to +85* 100 m, 200 m, 300 m, 400 m,	

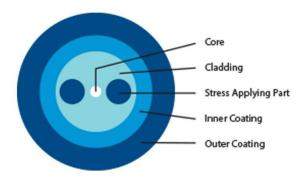
Flame Retardant Coating

500 μm + 900 μm Polyester-Elastomer Coating

Polyester-Elastomer Coating is a UL® recognized component plastic with a flammability classification of V-O in accordance with UL94. Fibers with this coating have a VW-1 end product flammability classification in accordance with UL1581.

Part Number	PMBI15-H50D-H	PMSR15-H50D-H	PMSR15-H90D-H		
Bending Radius (mm)	R7.5	R15.0	R15.0		
Cladding Outside Diameter (µm)		125 ± 1			
Coating Outside Diameter (µm)	500 ± 50	500 ± 50 500 ± 50 900 ±			
Core-to-Cladding Concentricity (μm)		≤ 0.5			
Operating Temperature (°C)		- 40 to +85*			
Standard Lengths	100 m,	100 m, 200 m, 300 m, 400 m, 500 m			
Proof Test (kpsi)		200			

*Without coiling on a shipping reel



For more information about Corning's leadership in Specialty Fiber technology, visit our website at www.corning.com/specialtyfiber
To obtain additional technical information, an engineering sample or to place an order for this product, please contact us at:

Corning Incorporated

Tel: +1-607-974-9974 Fax: +1-607-974-4122

E-mail: specialtyfiber@corning.com



© 2019 Corning Incorporated





PANDA PM High NA

High Numerical Aperature Polarization Maintaining Fibers

Specialty Optical Fibers

PANDA PM Specialty Fibers are designed with the best polarization maintaining properties, and are the industry standard in the world today. Designed for demanding applications including fiber optic gyroscopes, probes, sensors, and miniaturized components, PANDA PM high numerical aperture (NA) fibers deliver extremely high birefringence, low insertion loss, and excellent dimensional uniformity.

PANDA PM Specialty Optical Fiber design uses two stress applying parts to create an extremely high birefringence, resulting in fiber with excellent polarization maintaining properties. This design was invented and patented by Corning Incorporated. Corning continues to have a manufacturing partnership with Fujikura Ltd.

Applications

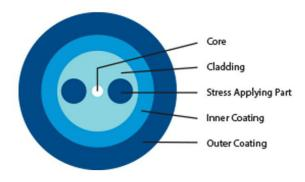
Fiber optic gyroscopes	
Sensors	
Probes / Instrumentation	
Miniaturized components	
Polarization sensitive components	

Key Optical Specifications

Part Number	PM13-HNA	RC PM85-HNA
Operating Wavelength (nm)	1310	850
Cutoff Wavelength (nm)	1000 - 1290	650 - 800
Maximum Attenuation (dB/km)	2.0	3.5
Mode-field Diameter (μm)	5.5 ± 1	3.5 ± 0.5
Maximum Beat Length (mm)	≤ 2.5	≤ 2.0
Maximum Crosstalk @ 100 m (dB)	-30	-30
Typical Crosstalk @ 4 m (dB)	-40	-40

Features

High numerical aperture	
Extremely high birefringence	
80 μm cladding for 850 nm fiber	
Single-mode design	
Dual-layer UV acrylate coating	
Proof test available in 100 kpsi or 200 kpsi	



M0500040 Issued: January 2019 Supersedes: May 2018

Part Number	PM13-HNA	RC PM85-HNA		
Cladding Outside Diameter (µm)	125 ± 1	80 ± 1		
Coating Outside Diameter (μm)	245 ± 15	165 ± 15		
Core-to-Cladding Concentricity (μm)	:	≤ 0.5		
Operating Temperature (°C)	- 40	- 40 to +85		
Standard Lengths	100 m, 200 m, 3	100 m, 200 m, 300 m, 400 m, 500 m		
Proof Test (kpsi)	100 (20	100 (200 optional)		

For more information about Corning's leadership in Specialty Fiber technology, visit our website at www.corning.com/specialtyfiber
To obtain additional technical information, an engineering sample or to place an order for this product, please contact us at:





 $\hbox{E-mail: specialty fiber @corning.com}\\$







PANDA PM Thermally-diffused Expanded Core (TEC)

Specialty Optical Fibers

PANDA PM Specialty Fibers are designed with the best polarization maintaining properties, and are the industry standard in the world today. Thermally-diffused Expanded Core (TEC) is a polarization maintaining optical fiber (PANDA fiber) optimized for operation in the wavelength range around 1.55 $\mu m.$

PANDA PM Specialty Optical Fiber design uses two stress applying parts to create an extremely high birefringence, resulting in fiber with excellent polarization maintaining properties. This design was invented and patented by Corning Incorporated. Corning continues to have a manufacturing partnership with Fujikura Ltd.

Key Optical Specifications

Part Number	HA15-PS-U25D(TEC)
Operating Wavelength (nm)	1550
Cutoff Wavelength (nm)	≤ 1480
Maximum Attenuation (dB/km)	≤ 30
Mode-field Diameter (μm)	4.0 ± 0.3
Maximum Beat Length (mm)	≤ 4.0
Polarization Crosstalk (dB/2 m)	≤ -35

Applications

Spot size converters

Low-loss coupling with silicon photonic waveguides

Photonic packaging

Polarization sensitive components

Features

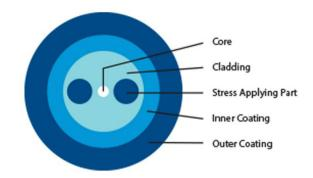
High Numerical Aperture

Increased expansion speed of the fiber core

Extremely high birefringence

Low insertion loss

Excellence dimensional uniformity



Page 1 Issued: January 2019

Part Number	HA15-PS-U25D(TEC)		
Cladding Outside Diameter (µm)	125 ± 1.0		
Coating Outside Diameter (μm)	245 ± 15		
Core-to-Cladding Concentricity (µm)	≤ 0.5		
Operating Temperature (°C)	- 40 to +85		
Proof Test level (kpsi)	100		
Coating	UV Curable Acrylate		
Minimum Bending Radius (mm)	≥ 30		

For more information about Corning's leadership in Specialty Fiber technology, visit our website at www.corning.com/specialtyfiber
To obtain additional technical information, an engineering sample or to place an order for this product, please contact us at:

Corning Incorporated

Tel: +1-607-974-9974 Fax: +1-607-974-4122

 $\hbox{E-mail: specialty fiber @corning.com}\\$

© 2019 Corning Incorporated







PANDA RGB PM

Polarized fiber optimized for RGB wavelength band

Specialty Optical Fibers

PANDA PM Specialty Fibers are designed with the best polarization maintaining properties, and are the industry standard in the world today. The newly designed PANDA RGB PM Specialty Optical Fiber is a polarization maintaining fiber optimized for operation over the entire visible spectrum. This increased wavelength range enables greater flexibility by allowing for the use of a single fiber in applications across this region.

PANDA PM Specialty Optical Fiber design uses two stress applying parts to create an extremely high birefringence, resulting in fiber with excellent polarization maintaining properties. This design was invented and patented by Corning Incorporated. Corning continues to have a manufacturing partnership with Fujikura Ltd.

Applications

Pigtails	_
Medical	
Spectroscopy	
Display	
Sensing	

Features

Designed for use at wavelengths between 405 nm and 630 nm

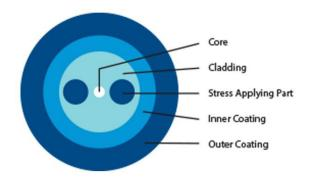
Extremely high birefringence

Excellent polarization maintaining properties

Pure silica core for high energy applications

Key Optical Specifications

Part Number	PM-RGB-U25D
Operating Wavelength (nm)	405-640
Cutoff Wavelength (nm)	≤ 400
Maximum Attenuation (dB/km)	≤ 50 @ 405 nm
Mode-field Diameter (μm)	2.3 ± 0.6 @ 405 nm 3.8 ± 1.0 @ 630 nm
Maximum Beat Length (mm)	< 2.0 @ 630 nm
Polarization Crosstalk @ 60mm bend diameter dB (dB/10 turn)	-30 @ 630 nm



Part Number	PM-RGB-U25D		
Cladding Outside Diameter (µm)	125 ± 1.0		
Coating Outside Diameter (µm)	245 ± 15		
Core-to-Cladding Concentricity (μm)	≤ 0.5		
Operating Temperature (°C)	- 40 to +85*		
Proof Test (kpsi)	200		
Coating	UV Curable Acrylate		
Recommended Minimum Bending Radius (mm)	20**		

^{*} without coiling on a shipping reel

 $For more information about Corning's leadership in Specialty Fiber technology, visit our website at \underline{www.corning.com/specialtyfiber}\\$ To obtain additional technical information, an engineering sample or to place an order for this product, please contact us at:





E-mail: specialtyfiber@corning.com



^{**} set due to crosstalk performance





RC PANDA PM

High Performance Polarization Maintaining Fibers

Specialty Optical Fibers

PANDA PM Specialty Fibers are designed with the best polarization maintaining properties, and are the industry standard in the world today. The fibers offer low attenuation and excellent birefringence for high performance applications. Available in a wide range of standard operating wavelengths up to 1550 nm, and with a variety of coating designs, PANDA PM Specialty Fibers are optimal for high performance polarization retaining fiber applications. This field-proven fiber supports high growth applications, and performs well over a wide temperature range.

Applications

High performance transmission laser pigtails

Polarization-based modulators

High data rate communications systems

Polarization-sensitive components

Raman amplifiers

Fiber optic sensors, gyroscopes and instrumentation

PANDA PM Specialty Optical Fiber design uses two stress applying parts to create an extremely high birefringence, resulting in fiber with excellent polarization maintaining properties. This design was invented and patented by Corning Incorporated. Corning continues to have a manufacturing partnership with Fujikura Ltd.

Key Optical Specifications

	RC PM 1550	RC PM 14XX	RC PM 1310	RC PM 980
Operating Wavelength (nm)	1550	1400-1490	1310	980
Cutoff Wavelength (nm)	1290-1450	1200-1380	1100-1290	870-950
Maximum Attenuation (dB/km)	≤ 2.0	≤ 2.0	≤ 2.0	≤ 2.5
Mode-field Diameter (μm)	9.5 ± 0.5	9.0 ± 0.5	8.2 ± 0.5	6.0 ± 0.5
Beat Length Range (mm)	2.5-4.5	2.3-4.2	2.0-3.5	1.4-2.6
Maximum Cross Talk @ 100 m (dB)	-25			
Typical Cross Talk @ 4 m (dB)	-40			

	RC PM 1550	RC PM 14XX	RC PM 1310	RC PM 980
Part Number	RC PM 15D	RC PM 14D	RC PM 13D	RC PM 98D
Cladding Outside Diameter (µm)	80 ± 1			
Coating Outside Diameter (µm)	165 ± 10			
Core-to-Cladding Concentricity (µm)	≤ 0.5			
Operating Temperature (°C)	-40 to +85			
Standard Lengths	100 m, 200 m, 300 m, 400 m, 500 m, 1 km			
Proof Test (kpsi)	100 (200 optional)			
Coating	UV curable acrylate			

For more information about Corning's leadership in Specialty Fiber technology, visit our website at www.corning.com/specialtyfiber
To obtain additional technical information, an engineering sample or to place an order for this product, please contact us at:

Corning Incorporated

Tel: +1-607-974-9974 Fax: +1-607-974-4122

E-mail: specialtyfiber@corning.com

© 2018 Corning Incorporated







Reduced-clad PANDA PM, Dual-window, Blue Coating

Specialty Opitcal Fibers

PANDA PM Specialty Fibers are designed with the best polarization maintaining properties, and are the industry standard in the world today. PANDA PM Reduced-clad, Dual-window specialty fiber covers 80 μm cladding polarization maintaining fiber optimized for operation in the wavelength range around 1.31 & 1.55 μm .

PANDA PM Specialty Optical Fiber design uses two stress applying parts to create an extremely high birefringence, resulting in fiber with excellent polarization maintaining properties. This design was invented and patented by Corning Incorporated. Corning continues to have a manufacturing partnership with Fujikura Ltd.

Key Optical Specifications

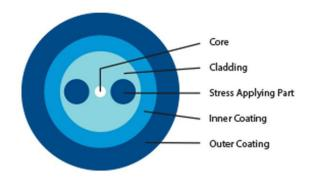
Part Number	RC13-15-PX-U17EBL-M4
Operating Wavelength (nm)	1310, 1550
Cutoff Wavelength (nm)	≤ 1280
Maximum Attenuation (dB/km)	≤ 30 @ 1550 nm ≤ 30 @ 1310 nm
Mode-field Diameter (μm)	4.0 ± 0.3 @ 1550 nm 3.4 ± 0.4 @ 1310 nm
Maximum Beat Length (mm)	2.5 to 4.5 @ 1550 nm
Polarization Crosstalk (dB/100 m)	≤ -25 @ 1550 nm

Applications

Miniaturized components
Bend sensitive applications
Polarization sensitive components
Designed for use at 1310nm and 1550nm

Features

Significantly improved bending capacity	
Blue colored coating	
80um cladding	
Low loss and low polarization crosstalk	



Page 1 Issued: January 2019

Part Number	RC13-15-PX-U17EBL-M4
Cladding Outside Diameter (µm)	80 ± 1
Coating Outside Diameter (µm)	165 ± 15
Core-to-Cladding Concentricity (µm)	≤ 0.5
Operating Temperature (°C)	- 40 to +85
Storage Temperature (°C)	- 40 to +85*
Proof Test level (kpsi)	200
Coating	UV Curable Acrylate
Coating Color	Blue
Minimum Bending Radius** (mm)	≥ R5

* without coiling on a shipping reel

For more information about Corning's leadership in Specialty Fiber technology, visit our website at www.corning.com/specialtyfiber
To obtain additional technical information, an engineering sample or to place an order for this product, please contact us at:

Corning Incorporated

Tel: +1-607-974-9974 Fax: +1-607-974-4122

 $\hbox{E-mail: specialty fiber @corning.com}\\$

© 2019 Corning Incorporated



Page 2 Issued: January 2019

^{**}Under the condition of temperature: 23 +/- 5 °C, relative humidity: < 85 %RH, the failure probability is less than 10-9 after 10 years at 1 turn bending.