



OLS7 SERIES OPTICAL LIQUID LEVEL SENSOR 1/4"NPT MOUNT



The OLS7 series is a liquid level sensor for single point liquid level detection.

The sensor has an infra-red emitter and detector aligned within an accurately shaped cone to give good optical coupling when the sensor is in air. This coupling is greatly reduced, when the sensor is immersed in liquid, as the infra-red light escapes through the liquid rather than being reflected back to the detector.

The sensor has a transistor output, so can be configured by the user for particular applications.

Features

- Low cost sensors for general liquid sensing
- High reliability optical sensing
- External mount via 1/4"NPT thread
- Standard temperature range -25°C to +80°C Extended temperature range -40°C to +125°C
- High and Low output versions
- Resistant to false triggering caused by foaming



Technical

Mounting Style	External		
Mounting Thread	1/4" NPT		
Body Material	Polysulfone UDEL 1700		
Temperature Range	-25 to +80°C/-40° to +125°C		
Maximum Pressure	7bar		
Tightening Torque for Fixing	1.5Nm/13.26lbs in		
Cable Length - Standard	25cm		
Wire Size	24AWG		
Cable Conductor Material	Tinned copper		
Wire Sheath Material	PTFE		
Wire Temperature Rating	125°C		
Sealing Gasket	Not supplied		

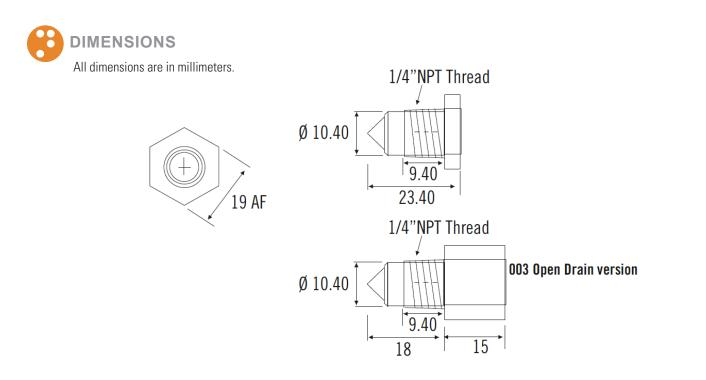
Electrical

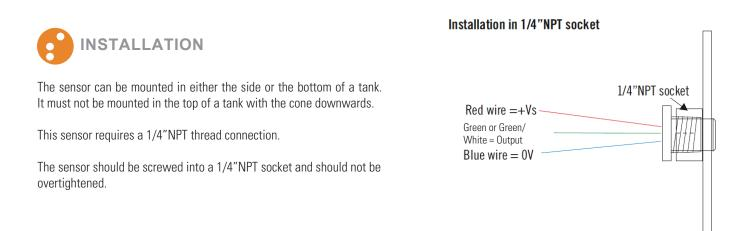
Supply Voltage (Vs) Vdc	4.5 to 15.4 or 10 to 28			
Supply Current Max (Is) mA	2.5 (Vs = 15.4Vdc)			
Output Type	Voltage High or Low			
Output Voltage (Vout) @ lout =100mA	Output High Vout = Vs-1V max Output Low Vout = 0.5Vmax			
Output Sink & Source Current lout	100mA max or 1A			
Sensor Connections	Red= supply + ve, Blue= common(OV), Green or Green/White= Output (see wiring diagrams overleaf)			



	Mount	Temp Range °C	Supply Volts V	Output	
OLS700D3SH	1/4"NPT	-25 to +80	5 to 15dc	High in air	Volts
OLS700D3LSH	1/4"NPT	-25 to +80	5 to 15dc	Low in air	Volts
OLS710D3SH	1/4"NPT	-40 to +125	5 to 15dc	High in air	Volts
OLS710D3LSH	1/4"NPT	-40 to +125	5 to 15dc	Low in air	Volts
OLS710D324-003	1/4"NPT	-40 to +125	10 to 28dc	High in air	Open drain
OLS710D3L24-003	1/4"NPT	-40 to +125	10 to 28dc	Low in air	Open drain

Custom versions can be made for particular applications. Please contact Sensata with your requirements.







Page 2

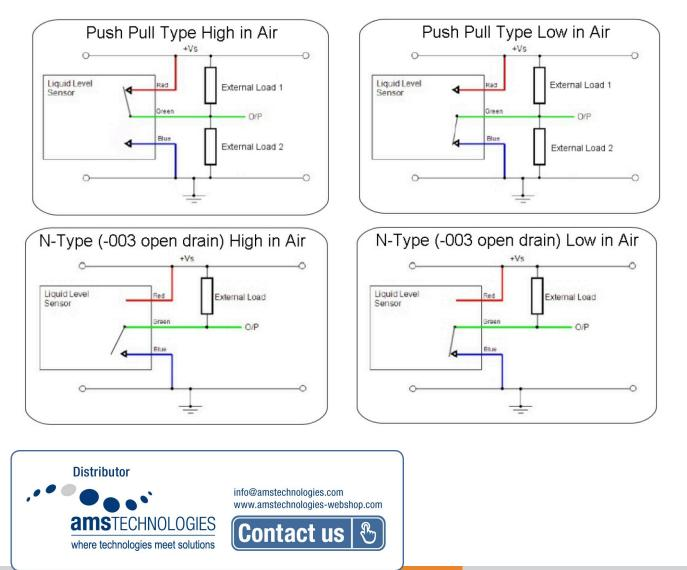
Cleaning

Proper fluids should be selected based on the type of contamination to be removed. It is recommended that freon or alcohol based solvents are used. DO NOT USE chlorinated solvents such as trichloroethylene as these are likely to attack the sensor housing material.

Liquid Media Compatibility

Check that the fluid in which you wish to use the sensor is compatible with Polysulfone.

Electrical Connections



Page 3

Sensata Technologies, Inc. ("Sensata") data sheets are solely intended to assist designers ("Buyers") who are developing systems that incorporate Sensata products (also referred to herein as "components"). Buyer understands and agrees that Buyer remains responsible for using its independent analysis, evaluation and judgment in designing Buyer's systems and products. Sensata data sheets have been created using standard laboratory conditions and engineering practices. Sensata has not conducted any testing other than that specifically described in the published documentation for a particular data sheet. Sensata may make corrections, enhancements, improvements and other changes to its data sheets or components without notice.

Buyers are authorized to use Sensata data sheets with the Sensata component(s) identified in each particular data sheet. HOWEVER, NO OTHER LICENSE, EXPRESS OR IMPLIED, BY ESTOPPEL OR OTHERWISE TO ANY OTHER SENSATA INTELLECTUAL PROPERTY RIGHT, AND NO LICENSE TO ANY THIRD PARTY TECHNOLOGY OR INTELLECTUAL PROPERTY RIGHT, IS GRANTED HEREIN. SENSATA DATA SHEETS ARE PROVIDED "AS IS". SENSATA MAKES NO WARRANTIES OR REPRESENTATIONS WITH REGARD TO THE DATA SHEETS, EXPRESS, IMPLIED OR STATUTORY, INCLUDING ACCURACY OR COMPLETENESS. SENSATA DATA SHEETS OR VWARRANTY OF TITLE AND ANY IMPLIED WARRANTIES OF MERCHANTABILITY, FITNESS FOR A PARTICULAR PURPOSE, QUIET ENJOYMENT, OUIET POSSESSION, AND NON-INFRINGEMENT OF ANY THIRD PARTY INTELLECTUAL PROPERTY RIGHTS WITH REGARD TO SENSATA DATA SHEETS OR USE

All products are sold subject to Sensata's terms and conditions of sale supplied at www.sensata.com SENSATA ASSUMES NO LIABILITY FOR APPLICATIONS ASSISTANCE OR THE DESIGN OF BUYERS' PRODUCTS. BUYER ACKNOWLEDGES AND AGREES THAT IT IS SOLELY RESPONSIBLE FOR COMPLIANCE WITH ALL LEGAL, REGULATORY AND SAFETY-RELATED REQUIREMENTS CONCERNING ITS PRODUCTS, AND ANY USE OF SENSATA COMPONENTS IN ITS APPLICATIONS, NOTWITHSTANDING ANY APPLICATIONS-RELATED INFORMATION OR SUPPORT THAT MAY BE PROVIDED BY SENSATA.

Mailing Address: Sensata Technologies, Inc., 529 Pleasant Street, Attleboro, MA 02703, USA.